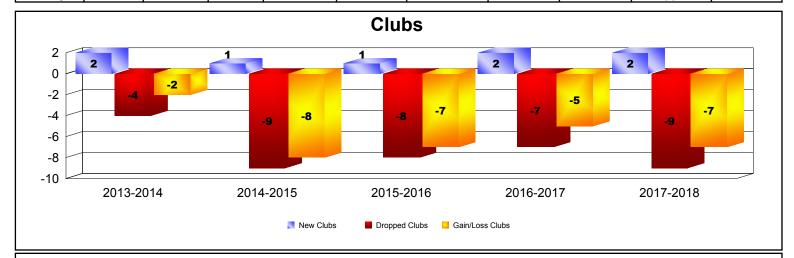
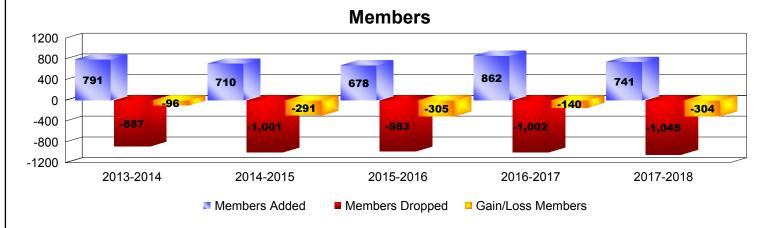
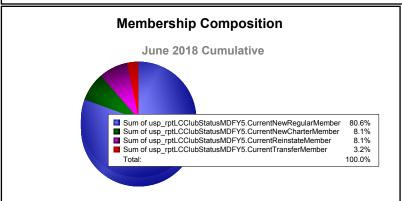
Multiple District 9

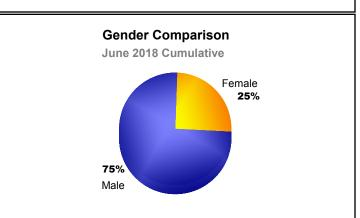
As of June 2018 Cumulative

Year	New Clubs	Dropped Clubs	Gain/ Loss Clubs	New Members	Charter Members	Reinstate Members	Transfer Members	Total Member Added	Total Members Dropped	Gain/ Loss Members
2013-2014	2	-4	-2	656	78	36	21	791	-887	-96
2014-2015	1	-9	-8	628	33	20	29	710	-1001	-291
2015-2016	1	-8	-7	584	34	28	32	678	-983	-305
2016-2017	2	-7	-5	721	71	31	39	862	-1002	-140
2017-2018	2	-9	-7	597	60	60	24	741	-1045	-304
Average	2	-7	-6	637	55	35	29	756	-984	-227









MBR0065 Page 1 of 1 12/7/2018 1:22:39PM